





TRIGLAV GROUP WE ARE BUILDING A SAFER FUTURE

Dan slovenskega kapitalskega trga 2012 Ljubljana, April 24, 2012








CONTENTS

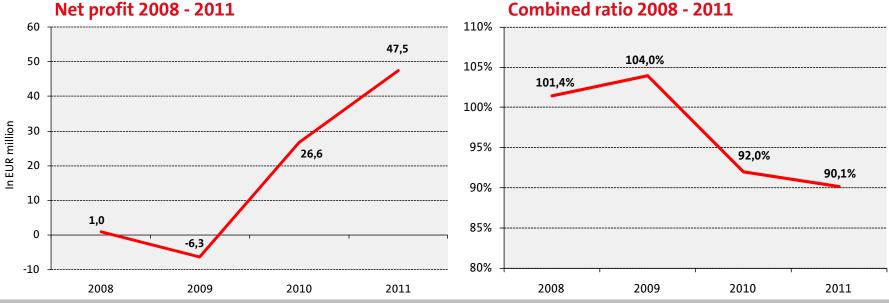
1. TRIGLAV GROUP

- **2.** INVESTMENT STORY AND STRATEGY
- **3.** TRIGLAV GROUP'S RESULTS IN 2011
- 4. TRIGLAV GROUP'S RESULTS BY KEY MARKETS



Excellent profit growth and further strenghtening of the group structure

- Profits up 78 % in 2011
- Continued ownership consolidation of subsidiaries
- Sound capitalisation with Solvency 1 ratio at 179 %
- IFC, member of the World Bank Group, enters into Triglav INT as a minority partner of the Zavarovalnica Triglav to develop insurance business outside Slovenia
- Impact of financial crisis and situation in the banking sector on the value of investment portfolios



Combined ratio 2008 - 2011

LJUBLIANA, APRIL 2012

Key Features

- Core business 3 pillars
 - Insurance
 - Third-party asset management
 - "Banking"
- Triglav Group
 - Parent company Zavarovalnica Triglav, d.d. 34 subsidiaries and 10 associated companies
 - Market presence in 7 countries and 8 markets
 - 5.064 employees
- S&P rating A/negative outlook



The core business is insurance

Insurance

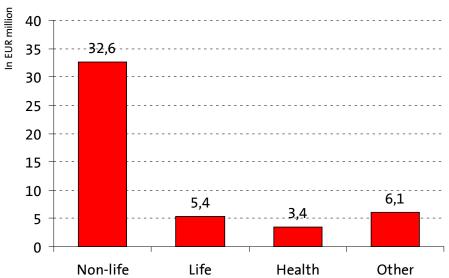
- Non-life
- Life
- Pensions
- Health

Asset management

- Mutual funds
- Investment companies
- Investment holdings
- Real Estate

Banking

- Significant interest in Abanka
- Strategic importance of banking distribution channels in the future



Profit by business segments in 2011

	INSURANCE	Asset management	BANKING (Presence only trough segnificant interest)	OTHER (Supporting bussines)
Slovenia	- Zavarovalnica Triglav, d.d.	- Triglav Skladi, d.o.o.	- Abanka Vipa, d.d.	- Triglav INT, d.d.
	- Pozavarovalnica Triglav Re, d.d.	- Triglav Naložbe, d.d.		- TRI-PRO, d.o.o.
	- Triglav, Zdravstvena zavarovalnica, d.d.	- Triglav nepremičnine, d.d.		- AS Triglav, d.o.o.
				- Triglavko, d.o.o.
				- Skupna pokojninska družba, d.d.
Croatia	- Triglav Osiguranje, d.d., Zagreb			
Bosnia & Herzegovina	- Triglav Osiguranje, d.d., Sarajevo	- Polara Invest, d.d.		- TRI-PRO BH, d.o.o.
	- Triglav Osiguranje, a.d.o., Banja Luka	- PROF-IN, d.o.o.		- Triglav Auto, d.o.o.
				- Autocentar BH, d.o.o.
				- Unis automobili i dijelovi, d.o.o.
Serbia	- Triglav Osiguranje, a.d.o., Beograd	 Triglav Penzijski fondovi, a.d. 	-	- Pista, d.o.o.
Montenegro	- Lovćen Osiguranje, a.d., Podgorica			- Lovćen Avto, a.d.
	- Lovćen životna osiguranja, a.d., Podgorica			
Macedonia	- Triglav Osiguruvanje, a.d., Skopje			
Czech republic	- Triglav Pojišťovna, a.s., Brno			

5

THE MANAGEMENT TEAM









Matjaž Rakovec, President of the Management Board, DOB: 1964

- BSc in Economics
- Extensive experience in insurance industry and sales
- Supervisory Board membership for companies: Krka, Jedrski Pool, Triglav INT, Triglav Osiguranje, Sarajevo and Lovćen Osiguranje
- Membership in numerous Boards including: Chamber of commerce and Industry of Slovenia, AmCham, Olympic Committee of Slovenia

Andrej Slapar, Member of the Management Board, DOB: 1972

- BSc in Law
- Extensive experience in insurance industry
- Supervisory Board membership in: Triglav Pojišťovna, Pozavarovalnica Triglav Re, Triglav Osiguruvanje Skopje, Triglav Osiguranje Sarajevo and Triglav INT

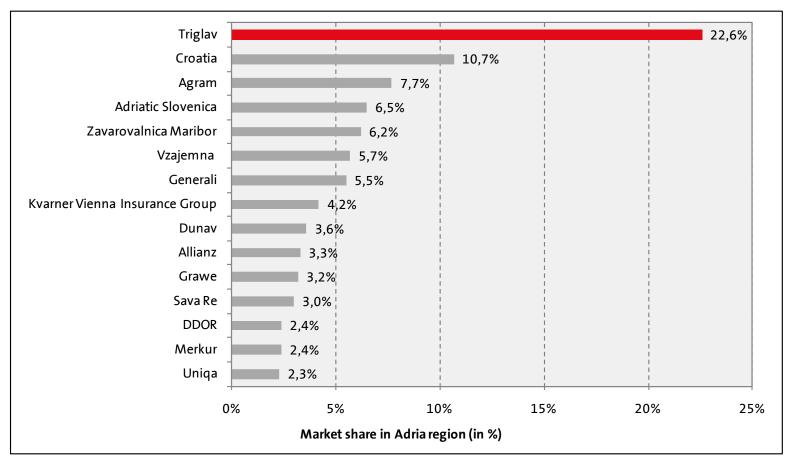
IGOR STEBERNAK, MEMBER OF THE MANAGEMENT BOARD, DOB: 1968

- MBA and BSc in Electrical Engineering
- Extensive experience in finance, accounting and controlling from banking and insurance industries
- Supervisory Board membership in: Triglav Osiguruvanje Skopje, Triglav Skladi, Triglav Osiguranje Beograd, Triglav Osiguranje Zagreb, Triglav INT, Abanka Vipa
- Member of the Strategy Council of the Faculty of Organisational Sciences, University of Ljubljana and the Issuers' Council of the Ljubljana Stock Exchange

MARICA MAKOTER, MEMBER OF THE MANAGEMENT BOARD - EMPLOYEE REPRESENTATIVE, DOB: 1972 Bachelor of Law, Slovenian State Bar Examination

• Extensive experience in insurance industry and law

Triglav Group ranked first in terms of gross written premium in Adria region in 2010



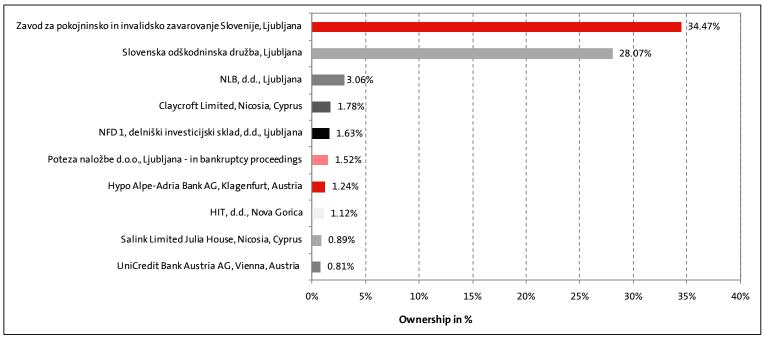
Source: Deloitte, July 2011

Slovenian government a predominant shareholder

Shareholders of Zavarovalnica Triglav as at 31.12.2011

	TOTAL	Domestic	Foreign	LEGAL	NATURAL
NUMBER OF SHAREHOLERS AS AT 31.12.2011	29.000	28.526	474	683	28.317
NUMBER OF SHAREHOLDERS - SHARE	100,0%	98,4%	1,6%	2,4%	97,6%

The top ten shareholders of Zavarovalnica Triglav as at 31.12.2011



37,5% FREE FLOAT

SOME CHANGES BETWEEN TOP TEN SHAREHOLDERS

THE SHARE OF ZAVAROVALNICA TRIGLAV


Share price performance picking up in 2012



	ZVTG SBITOP			
	16.04.2012	31.12.2011	31.12.2010	
Number of shares	22.735.148	22.735.148	22.735.148	
Book value of a share (in EUR)	19,25	19,25	21,19	
Share market value - closing price (in EUR)	14,31	10,00	17,61	
Market capitalisation (in EUR)	325.339.968	227.351.480	400.365.956	
Net earnings/loss per share (in EUR)	1,93	1,93	1,41	
Dividend per share (in EUR)			0,40	
Trading symbol		ZVTG		

CONTENTS

- **1.** TRIGLAV GROUP
- **2. INVESTMENT STORY AND STRATEGY**
- **3.** TRIGLAV GROUP'S RESULTS IN 2011
- 4. TRIGLAV GROUP'S RESULTS BY KEY MARKETS



INVESTMENT STORY

Further growth potential with profitable operations

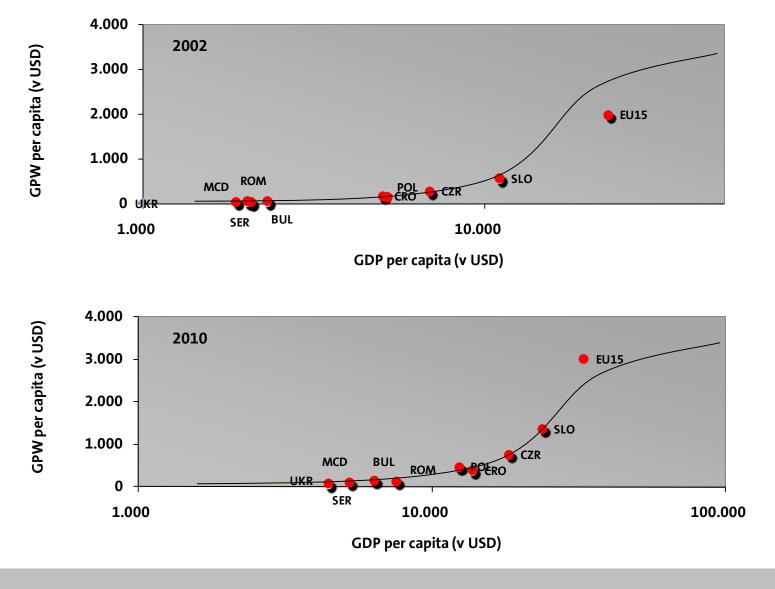
- Leading insurance company in Slovenia expansion started in 2000
 - Fast growth in Slovenia, especially life insurance
 - Entry into private pension business
 - In part a regional strategy besides Slovenia also present in Croatia, Czech Republic and Montenegro
- Fast growth in the markets of former Yugoslavia
 - Limited growth potential of Slovenian insurance market
 - High growth potential and knowledge level of relatively undeveloped insurance markets of former Yugoslavia – entry on all markets in former Yugoslavia region
 - Biggest insurance group in Western Balkans

Focus on profitability and selective expansion

- Profitability of the core business result from consolidation of business functions, prudent selection of insurance risks, transfer of know-how – exploiting potential of existing markets
- Growth of operations and expansion of insurance lines in existing markets, prudent entry in new insurance markets
- Efficient system of risk management compliant with Solvency II

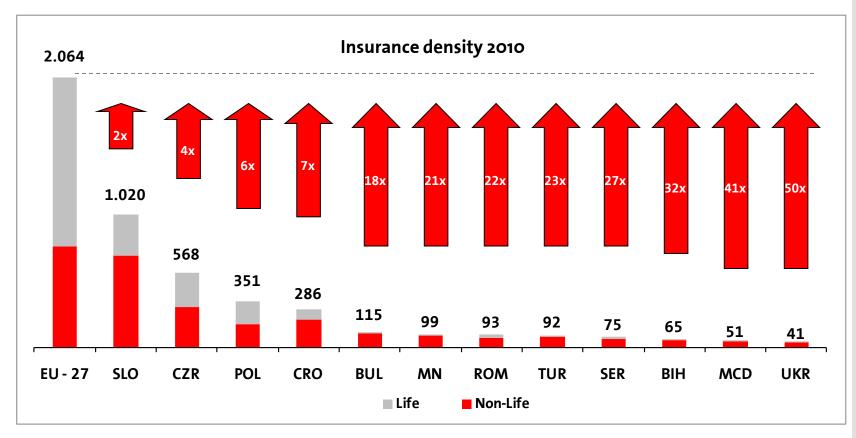
DEVELOPMENT OF INSURANCE MARKETS

GDP growth and low insurance density key growth drivers on target markets



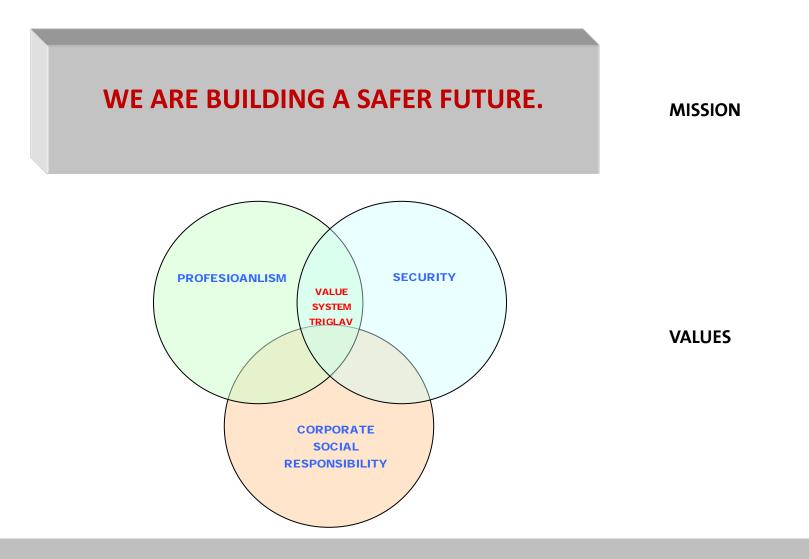
LONG TERM PROSPECTIVENESS OF TARGET MARKETS

High catch-up potential



- Low insurance density on target markets
- Development and growth in sales of new insurance products
- Life insurance growth
- Regulation changes to be introduced in SEE: pension, health, tax

Mission and values



LJUBLIANA, APRIL 2012



Vision 2015

Profitable and safe operation

- Competitiveness and quality of services
- Efficient risk management
- Financial stability of Triglav Group retaining A rating

Superior image of Triglav Group

- Recognised by complete financial & insurance services
- Modern distribution channels
- Organised and efficient corporate governance
- Principles of modern organisation introduced in all segments of operation
- Enthusiastic and highly professional employees are the basis of our ongoing development

Strategic guidelines and projects

Guidelines

- Establishing effective corporate governance system
- Optimisation of business processes and structure of human resources
- Profitability of operations and increasing the value of the Group
- Expansion on existing and new markets
- Development of alternative distribution channels
- Entry into new key projects, where the expected rate of return exceeds the required rate of return

Projects

- IT (Build, Life, Foreign operations)
- Business processes reengineering
- Solvency II
- Banking distribution channels
- Study of establishment of private medical services and long-term care services
- Entry of strategic partner in Triglav INT as source of additional capital, risk sharing of further business expansion and efficient relationship management with local regulators

Selective investment in growth and development of insurance in target markets

Slovenia

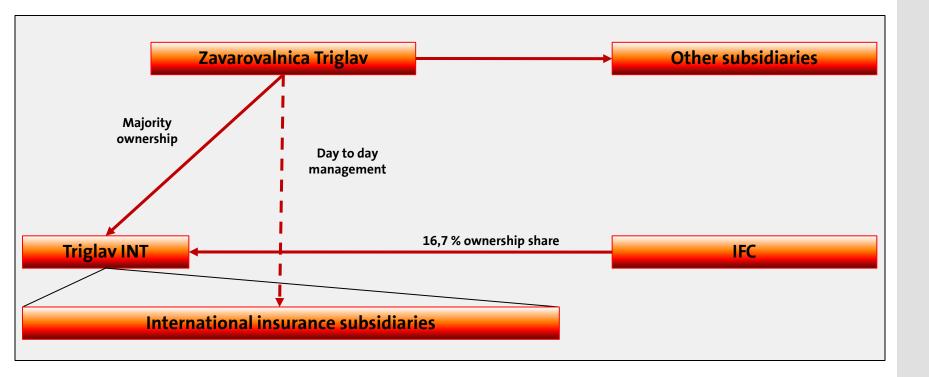
- High density in non-life insurance segment
- Focus on profitability with goal to retain position of market leader
- Increase the depth of Slovenian market and development of the Group in the field of health and pension insurance
- The domicile market of the Group, but does not ensure sufficient growth rates to reach the strategic goal – top 3 insurance group in target region, which leads to searching for new opportunities in other target markets

Target markets in South-eastern Europe

- Development in long term, but highly promising markets
- Goal on existing markets is to acquire or retain target market shares under the rationality principle assumption
- Entry to new insurance segments on existing markets (life, health and pensions)
- New market entry in target region

Potential of Triglav Re

Future structure of international insurance business



Moderate expansion with focus on profitability

Triglav Group Goals for 2015

- Return on equity (end of strategic period target): 12%
- Net combined ratio: 95% stable
- Gross premium written: **1.1 billion EUR**
- Profitable operation of all subsidiaries


TRIGLAV GROUP PLANS FOR 2012

Stable premium level with high growth of profits

			In EUR million		
			Plan	IND	EX
	2010	2011	2012	2011/2010	2012/2011
Gross written premium	1.013,6	989,4	984,0	98	99
Net premium income	946,2	916,3	905,8	97	99
Gross claims settled	588,3	593,9	622,5	101	105
Net claims incurred	557,7	576,1	595,9	103	103
Gross operating costs*	239,9	234,8	235,0	98	100
Profit before tax	43,3	58,0	73,7	134	127
Net profit for the accounting period	26,6	47,5	60,6	178	127
			Plan	IND	EX
	31.12.2010	31.12.2011	31.12.2012	2011/2010	2012/2011
Balance sheet total	3.024,4	2.962,0	3.172,5	98	107
Gross insurance technical provisions	2.270,9	2.234,1	2.354,4	98	105
Total equity	499,0	489,5	554,2	98	113
Number of employees	5.247	5.064	5.180	97	102
			Plan	Change in p	ercent. pt.
	2010	2011	2012	• •	2012/2011
Expense ratio	<mark>2010</mark> 30,1%	<mark>2011</mark> 29,2%			2012/2011 -0,3
Expense ratio Net claims ratio			2012	2011/2010	
•	30,1%	29,2%	2012 28,9%	2011/2010 -0,9	-0,3

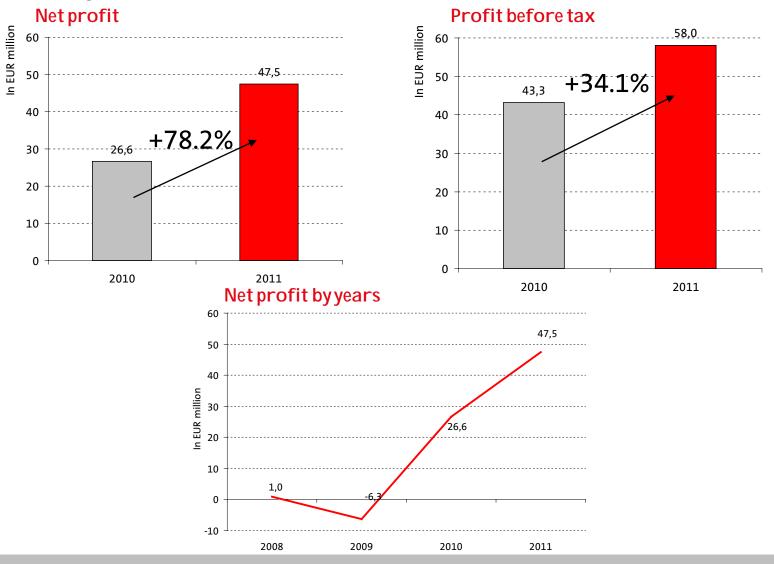
CONTENTS

- **1.** TRIGLAV GROUP
- **2.** INVESTMENT STORY AND STRATEGY
- **3.** TRIGLAV GROUP'S RESULTS IN 2011
- 4. TRIGLAV GROUP'S RESULTS BY KEY MARKETS



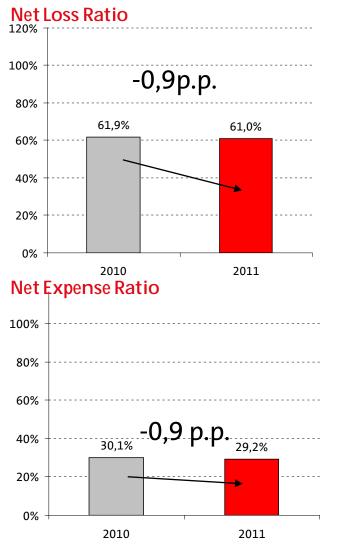
TRIGLAV GROUP RESULTS IN 2011

Profit growth as a result of lower net claims and costs

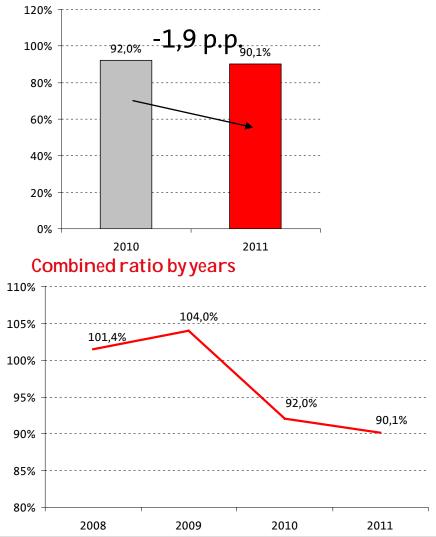


OPERATING RATIOS IN 2011

Combined ratio below 100 %



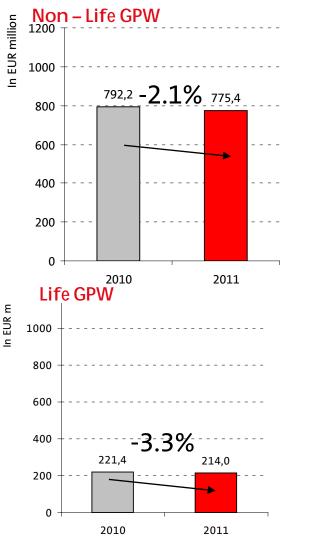
Combined ratio

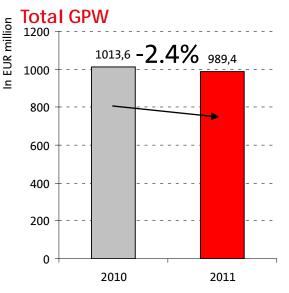


LJUBLIANA, APRIL 2012

GROSS PREMIUM WRITTEN

Lower demand, measures taken to increase profitability



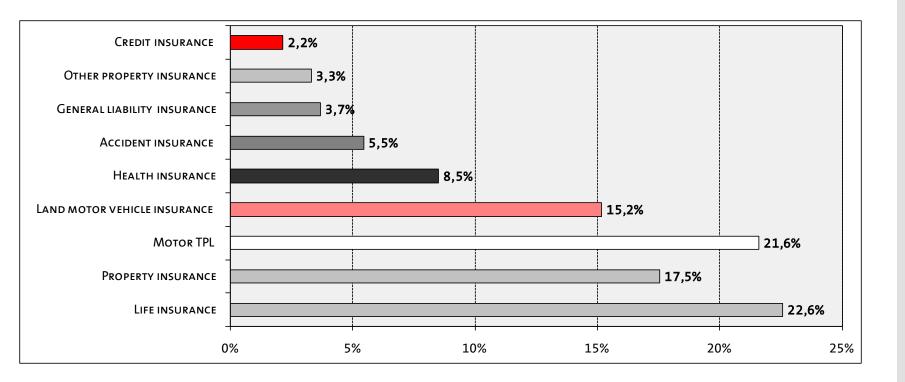


Main drivers 2011:

- Lower demand for life insurance products and mature life insurance portfolio
- MTPL adjustments made in cover and pricing to tailor-made client needs (differentiation of premium)
- Introduction of obligatory deductibles and the decrease of sum insured for crop insurance

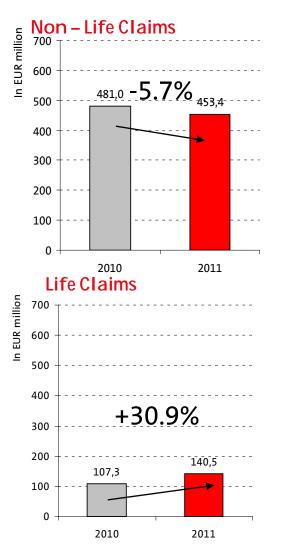
GROSS PREMIUM WRITTEN

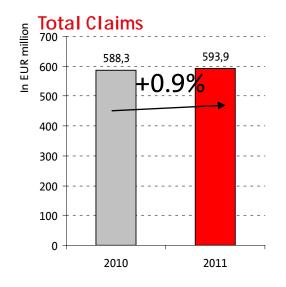
Well balanced insurance portfolio structure



GROSS CLAIMS PAID

Effective measures, lower frequency and intensity of CAT losses



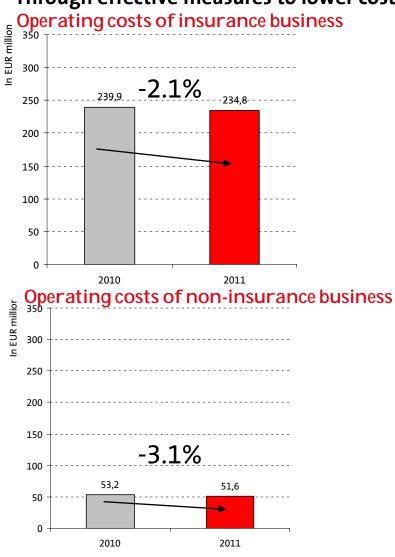


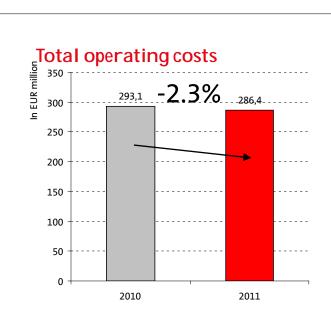
Major drivers in 2011:

- Lower frequency and intensity of CAT losses
- More emphasis put on risk selection and underwriting
- Effective reinsurance protection adapted to new business conditions (higher frequency and intensity of CAT events in recent years, financial crises)
- Increase in Life claims has no effect on results due to higher maturity and surrender rates

OPERATING COSTS







Major drivers in 2011:

- Strict measures taken for cost rationalisation
- Lower costs of labour
- Total costs still influenced by heavy investments in new insurance software

INVESTMENT PORTFOLIO

Consistent investment strategy

0,6% 0,4% 100% 3,1% 4,4% 2,5% 3.1% 90% 10.3% 14,2% 5,2% 80% 0.9% 70% 60% 50% 40% 30% 61,4% 62.4% 20% 10% 0% 31.12.2011 31.12.2010 Equities & funds Bonds □ Financial investments associated companies Bank deposits □loans Investment property Other financial investments

Structure of portfolio investments

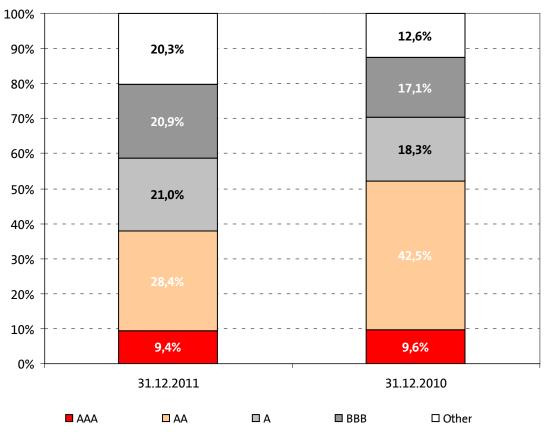
Main drivers in 2011:

- Restructuring of portfolios towards liquid short term instruments
- Drop of prices of securities on LJSE
- Rising credit spreads
- Impairments of bank investments
- Very limited exposure to PIIGS (marked to market, Greeks impaired through P&L to expected recovery – market expectations)

INVESTMENT PORTFOLIO - BONDS

Portfolios still dominated by sovereign bonds with high rating

Structure of bond portfolio by rating





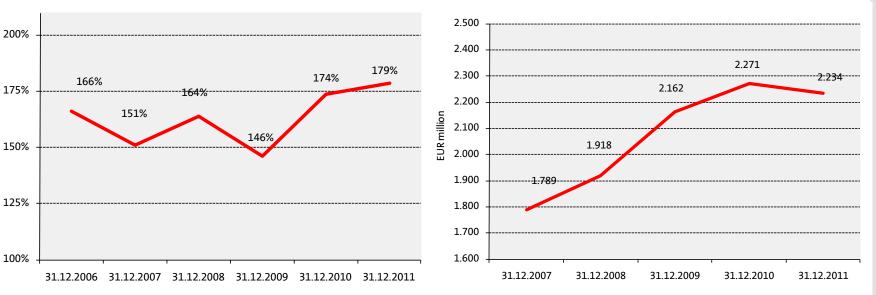
Drop of sovereign bond ratings

STRONG CAPITAL BASE

Solvency ratios and technical provisions follow the strategy and demanding business conditions

Solvency ratios


Solvency



Gross insurance technical provisions

CONTENTS

- **1.** TRIGLAV GROUP
- **2.** INVESTMENT STORY AND STRATEGY
- 3. TRIGLAV GROUP'S RESULTS IN 2011
- 4. TRIGLAV GROUP'S RESULTS BY KEY MARKETS



Slovenia: Zavarovalnica Triglav d.d., Triglav Zdravstvena zavarovalnica d.d.

Gross premium written: -2% 777.0 m EUR

Market share : 37.1% -0.8 p.p.

Market position: 1

Gross operating costs: -5% 172.0 m EUR

Gross claims paid: 0% 496.3 m EUR

Combined ratio: 85.3% -2.8 p.p.



 \bigcirc

Market development in 2011:

- Insurance penetration (2010): 5.9%
- GPW: 2,092 m EUR (-0.1%)
- Insurance density (2010): 1,020 EUR per capita

Major events:

- New strategy of the group strictly implemented
- Immense improvement in profitability
- High increase of profit and improvement of combined ratio
- Impairments of financial instruments

Croatia: Triglav Osiguranje d.d.

Gross premium written: -4% 53.2 m EUR

Market share: 4.3% -0.1 p.p.

Market position: 7

Gross operating costs: 0% 18.0 m EUR

Gross claims paid: -7% 27.7 m FUR

Combined ratio: 108.9% -9,5 p.p.



ſĹ

Market development in 2011:

- Insurance penetration (2010): 2.8%
- GPW: 1,229 mio EUR (-3%)
- Insurance density (2010): 286 EUR per capita



- Favourable trend in key performance ratios
- Asset management software fully implemented

Serbia: Triglav Osiguranje a.d.o.

Gross premium written: +7% 20.8 m EUR

Market share: 3.7% +0,2 p.p.

Market position: 7

Gross operating costs: +14% 12.8 m EUR

Gross claims paid: +42% 10.7 m FUR

Combined ratio: 118.5% -1.9 p.p.



 \bigcirc



Major events:

per capita

Continuous, but relatively costly growth of market share

Market development in 2011:

GPW: 526 m EUR (+2 %)

Insurance penetration (2010): 1.8 %

Insurance density (2010): 75 EUR

- Strengthening of technical reserves
- Change of accounting method caused one time jump in costs

Bosnia and Herzegovina: Triglav osig. Sarajevo d.d., Triglav osig. Banja Luka a.d.

Gross premium written: -1% 20.9 m EUR

Market share: 8.2% -1.2 p.p.

Market position: 3

Gross operating costs: 9% 10.2 m EUR

Gross claims paid: -12% 9.4 m EUR

Combined ratio: 106.3% +10.6 p.p.





Market development in 2011:

- Insurance penetration (2010): 1.5%
- GPW: 255 m EUR (+4%)
- Insurance density (2010): 65 EUR per capita



Major events:

 Growth of acquisition costs due to challenging distribution environment

Montenegro: Lovćen osiguranje a.d. & Lovćen, životna osiguranja a.d.

Gross premium written: -5% 30.7m EUR

Market share: 47.3% -4.7 p.p.

Market position: 1

Gross operating costs: -18% 10.4 m EUR

Gross claims paid: 0% 18.0 m EUR

Combined ratio: 100.7% -23.7 p.p.





○ ↓

 \bigcirc



Market development in 2011:

- Insurance penetration (2010): 1.6 %
- GPW (2011): 65 m EUR (+4%)
- Insurance density (2010): 99 EUR per capita

Major events:

- Turnaround strategy and management yielding results
- Decrease of operating costs

Macedonia: Triglav Osiguruvanje a.d.

Gross premium written: -7% 20.1 m EUR

Market share NL: 19,7% -2.1 p.p.

Market position NL: 1

Gross operating costs: +24% 5.4 m EUR

Gross claims paid: +6% 14.6 m EUR

Combined ratio: 107.3% +3.5 p.p.

↓

 \bigcirc

Market development in 2011:

- Insurance penetration (2010): 1.2 %
- GPW: 110 m EUR (+4%)
- Insurance density (2010): 51 EUR per capita

Major events:

- Restructuring of insurance portfolio
- Higher costs due to nonpersonnel overhead
- Favourable old claims liquidation

. .

TRIGLAV GROUP MARKETS IN 2011 est.

 \uparrow

 \bigcirc

 \bigcirc

٦Ļ

Czech republic: Triglav Pojišťovna a.s.

Gross premium written: +2% 27.4 m EUR

Market share NL: 0.9% 0.0 p.p.

Market position NL: 11

Gross operating costs: +10% 8.5 m EUR

Gross claims paid: 0% 16.7 m EUR

Combined ratio: 102,4% -2.2 p.p.

Market development in 2011:

- Insurance penetration (2010): 4.0%
- GPW NL: 2,890 m EUR (+1%)
- Insurance density (2010): 568 EUR per capita

Major events:

- Measures for the improvement in profitability being introduced and already yielding results
- Access to wider distribution channels caused by IFC negotiations

Igor Stebernak Member of the Board + 386 1 47 47 556 igor. stebernak@triglav.si

Uroš Ivanc Executive director - finance

+ 386 1 47 47 468 uros.ivanc@triglav.si

WEBPAGE: HTTP://WWW.TRIGLAV.EU/EN/INVESTORS/

DISCLAIMER

THE INFORMATION, STATEMENTS OR DATA CONTAINED HEREIN HAS BEEN PREPARED BY TRIGLAV CORPORATE OFFICERS. ZAVAROVALNICA TRIGLAV, D.D., OR ANY MEMBER OF TRIGLAV GROUP, OR ANY ZAVAROVALNICA TRIGLAV EMPLOYEE OR REPRESENTATIVE ACCEPTS NO RESPONSIBILITY FOR THE INFORMATION, STATEMENTS OR DATA CONTAINED HEREIN OR OMITTED HERE FROM, AND WILL NOT BE LIABLE TO ANY THIRD PARTY FOR ANY REASON WHATSOEVER RELATING TO THE INFORMATION, STATEMENTS OR DATA CONTAINED HEREIN OR OMITTED HERE FROM. SUCH INFORMATION, STATEMENTS OR DATA MAY NOT BE PREPARED ACCORDING TO THE SAME STANDARDS AND REQUIREMENTS THAN THE INFORMATION, STATEMENTS OR DATA INCLUDED IN TRIGLAV'S OWN REPORTS AND PRESS RELEASES ARE PREPARED TO, AND ACCORDINGLY THE LEVEL OF INFORMATION AND MATERIALITY AND NATURE OF THE DISCLOSURES MAY BE DIFFERENT. UNDUE RELIANCE SHOULD NOT BE PLACED ON THE INFORMATION, STATEMENTS OR DATA CONTAINED HEREIN BECAUSE THEY ARE SUBJECT TO KNOWN AND UNKNOWN RISKS AND UNCERTAINTIES AND CAN BE AFFECTED BY OTHER FACTORS THAT COULD CAUSE ACTUAL RESULTS TO DIFFER MATERIALLY FROM THOSE EXPRESSED OR IMPLIED IN SUCH INFORMATION, STATEMENTS OR DATA. MOREOVER, THE INFORMATION, STATEMENTS AND DATA CONTAINED HEREIN HAVE NOT BEEN, AND WILL NOT BE, UPDATED OR SUPPLEMENTED WITH NEW OR ADDITIONAL INFORMATION, STATEMENTS OR DATA.