

Triglav Group

Building a Safer Future.

Q1 2021 Results

Investor Presentation


Disclaimer

The information, statements or data contained herein has been prepared by Triglav Corporate officers. Zavarovalnica Triglav, d.d., or any member of Triglav Group, or any Zavarovalnica Triglav employee or representative accepts no responsibility for the information, statements or data contained herein or omitted here from, and will not be liable to any third party for any reason whatsoever relating to the information, statements or data contained herein or omitted here from. Such information, statements or data may not be prepared according to the same standards and requirements than the information, statements or data included in Triglav's own reports and press releases are prepared to, and accordingly the level of information and materiality and nature of the disclosures may be different. Undue reliance should not be placed on the information, statements or data contained herein because they are subject to known and unknown risks and uncertainties and can be affected by other factors that could cause actual results to differ materially from those expressed or implied in such information, statements or data. Moreover, the information, statements and data contained herein have not been, and will not be, updated or supplemented with new or additional information, statements or data.



Q1 2021

Highlights





Q1 2021 Key Financials

GROSS WRITTEN PREMIUM

€ 371.7M



Up by 7% y-o-y
Up by 17% compare to Q1 2019

Slovenia	+5%
Other markets	+11%
Non-life	+9%
Life & Pensions	+1%
Health	+1%

PROFIT BEFORE TAX

€ 31.8M



Up by 21% y-o-y
Up by 7% compare to Q1 2019

Annual profit guidance confirmed, taking into account business conditions anticipated until the end of 2021.

COMBINED RATIO NON-LIFE

87.9%



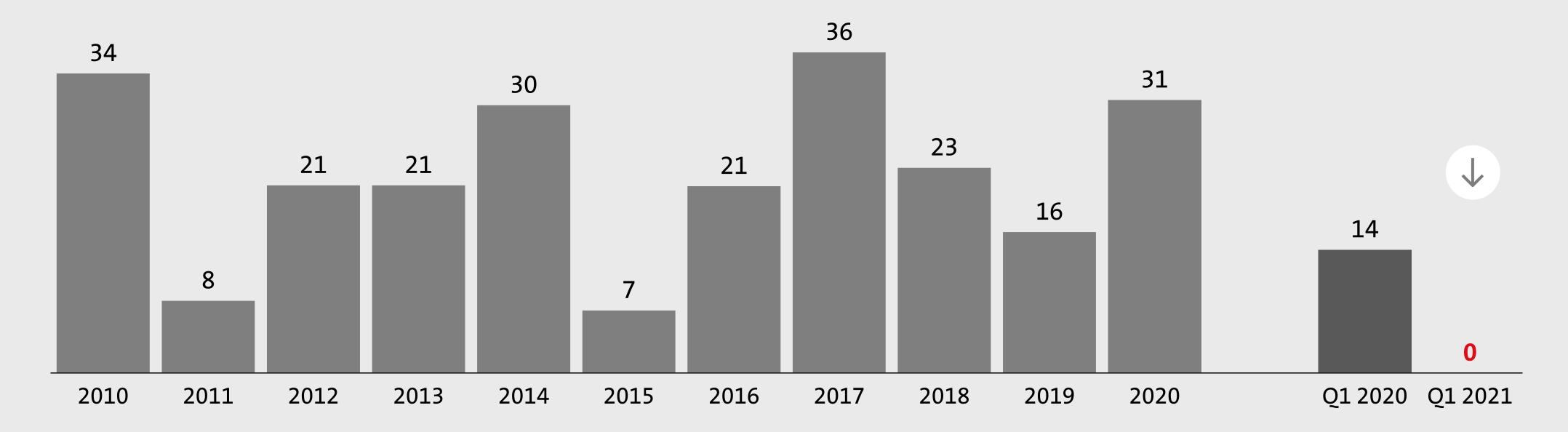
93.9% in Q1 2020

Lower claims and expense ratios.



No Major CAT Events in Q1 2021

CAT losses in last 10 years (estimated values; in €M; Triglav Re's non-group CAT losses included)





2021 AGM: Dividend Payment

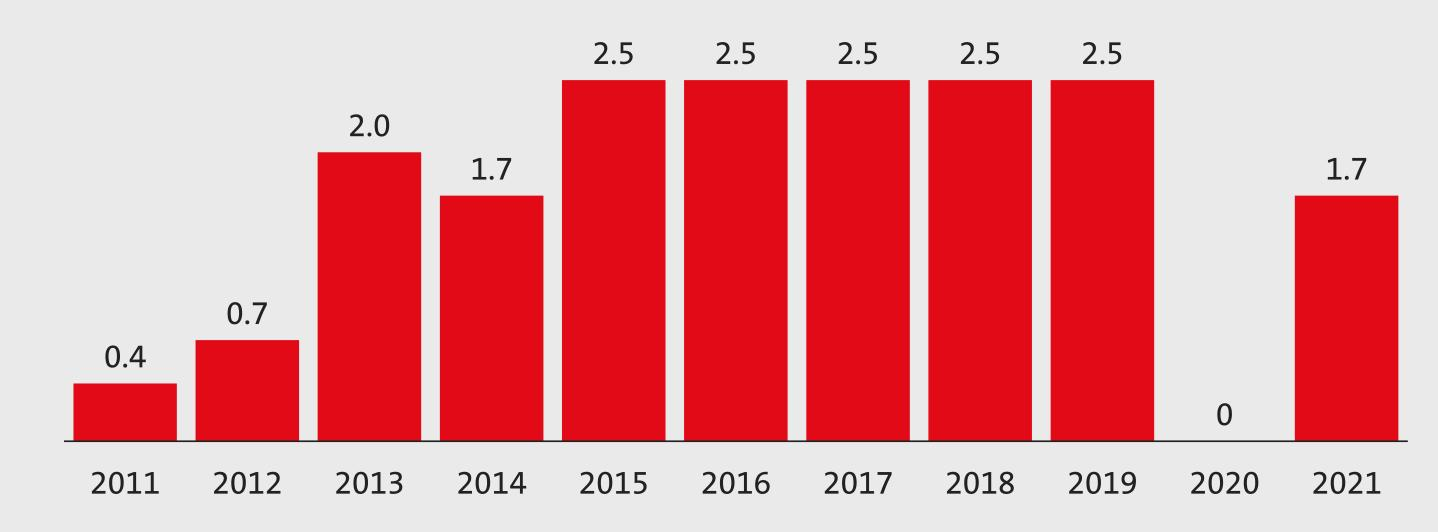
In 2020:

Regulator's call upon insurance companies in Slovenia to suspend payout of dividends. Accumulated profit at yearend 2019 remains undistributed.

In 2021:

Expectations of regulator that dividend payment be suspended until end of Sept 2021 but some exceptions are allowed. AGM confirmed MB and SB proposal of dividend payment in the amount of EUR 1.7 GPS (53% dividend payout).

Gross dividend per share, yearly paid out in last 10 years (in €)





2021 AGM: Corporate Governance

Supervisory Board (9)



Representatives of shareholders:

Andrej Andoljšek (re-appointed) Igor Stebernak Tomaž Benčina (new) Branko Bračko (new)

Jure Valjavec (new)

Peter Kavčič (new)

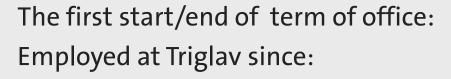
Representatives of employees:

Peter Celar Branko Gorjan Igor Zupan

appointed AGM 2021 members of SB due to expired term of office of four members and resignation of one member.

Management Board (6)





_	\rightarrow		
•			

Andrej Slapar	Uroš Ivanc
President	Member
2013 – 2024 1997	2014 – 2024 2001

Tadej Čoroli	Barbara Smolnikar	D
Member	Member	N
2014 – 2024	2017 – 2022	20
2001	2017	20

David Benedek	Marica Makoter
Member	Member and Employe Representative
2019 – 2024	2011 – 2026
2014	2001



2021 AGM: Amendments to Articles od Association of Triglav

- New authorisation to MB for increasing share capital by 20% within 5 years with prior consent of SB
- Possibility for conducting electronic or virtual General Meeting of Shareholders
- Some articles harmonized with amended legislation (e.g. usage of e-mail for sending of authorisation by shareholders, qualified electronic signature needed) and with new recommendation of Insurance Supervision Agency (e.g. nomination procedures for members of MB and SB)



Q1 2021
Results





Q1 2021 Performance at a Glance

In € million

	Q1 2021	Q1 2020	Q1 2019	Index 2021/2020	Index 2021/2019
Gross written premium	371.7	348.9	317.2	107	117
Net premium income	264.7	261.1	235.2	101	113
Gross claims paid	171.3	177.8	166.2	96	103
Net claims incurred	171.2	185.7	160.7	92	107
Insurance business gross operating costs	68.4	64.3	61.0	106	112
Profit before tax	31.8	26.4	29.9	121	107
Net profit	26.5	22.4	25.5	118	104
Expense ratio non-life	25.6%	27.1%	26.8%		
Net claims ratio non-life	62.3%	66.9%	64.8%		
Combined ratio non-life	87.9%	93.9%	91.6%		

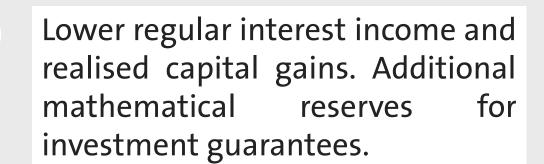
	Q1 2021	2020 YE	Index Q1 2021/2020 YE
Gross insurance technical provisions	3,142.0	3,033.2	104
Total equity	886.4	870.2	102
Number of employees	5,316	5,316	100



Structure of Profit Before Tax of Triglav Group

Consolidated PBT from (in € million):	Non-life	Life & Pen.	Health	Total	Q1 2021 y-o-y
Underwriting activities (1)	19.5	4.4	2.7	26.5	+73%
Investment activities net of investment guarantees (2)	3.9	-0.3	0.1	3.7	-66%
Insurance (1 +2)	23.3	4.1	2.8	30.2	+15%
Non-insurance* (3)				1.6	In 2020 0.2
Total PBT (1+2+3)		*		31.8	+21%
PBT by insurance segments:	Non-life	Life & Pen.	Health		
Q1 2021 y-o-y:	+75%	-57%	-16%		

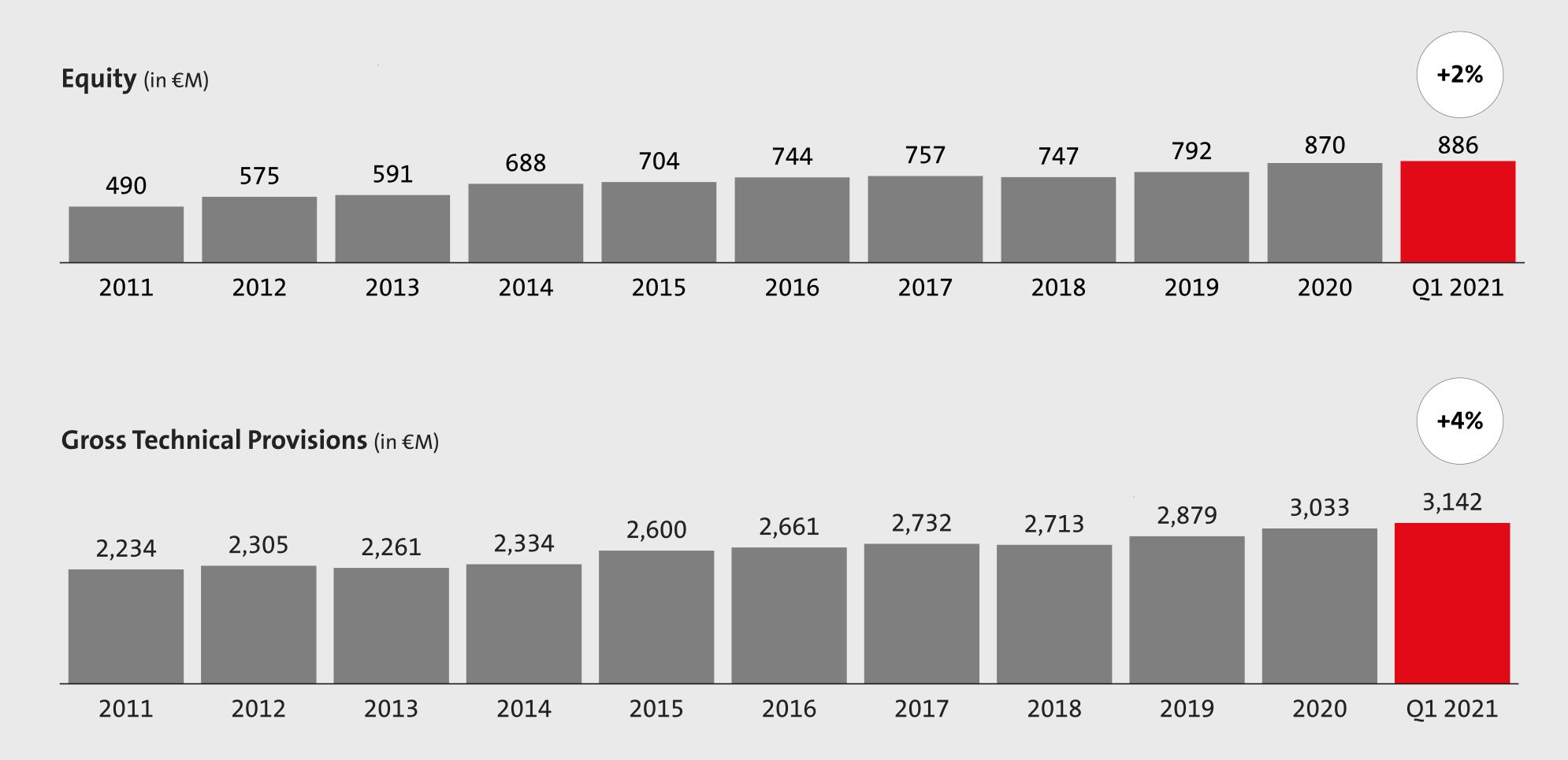
Strong underwriting profitability despite reserves strengthening in Non-life and Health.



^{*}Non-insurance PBT consists mainly from results of AM company, real estate management company and insurance agency.



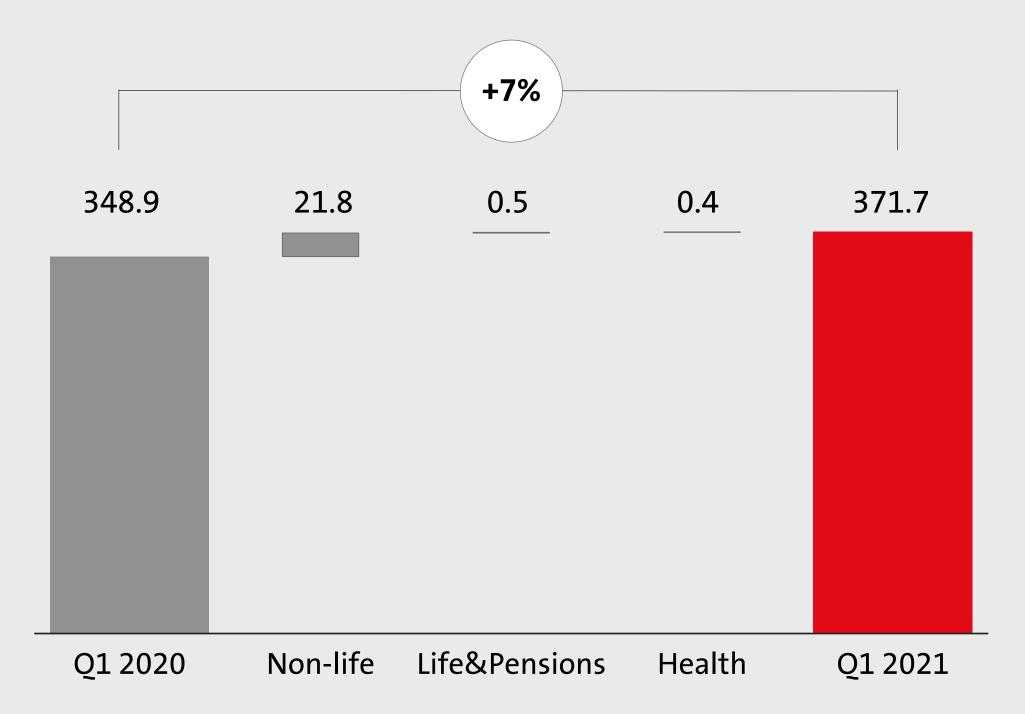
Resilience And Financial Strenght





GWP by Insurance Segments

GWP development from Q1 2020 to Q1 2021 (in €M)

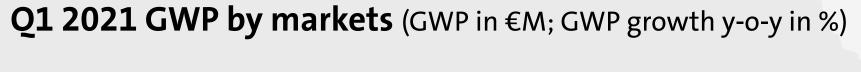


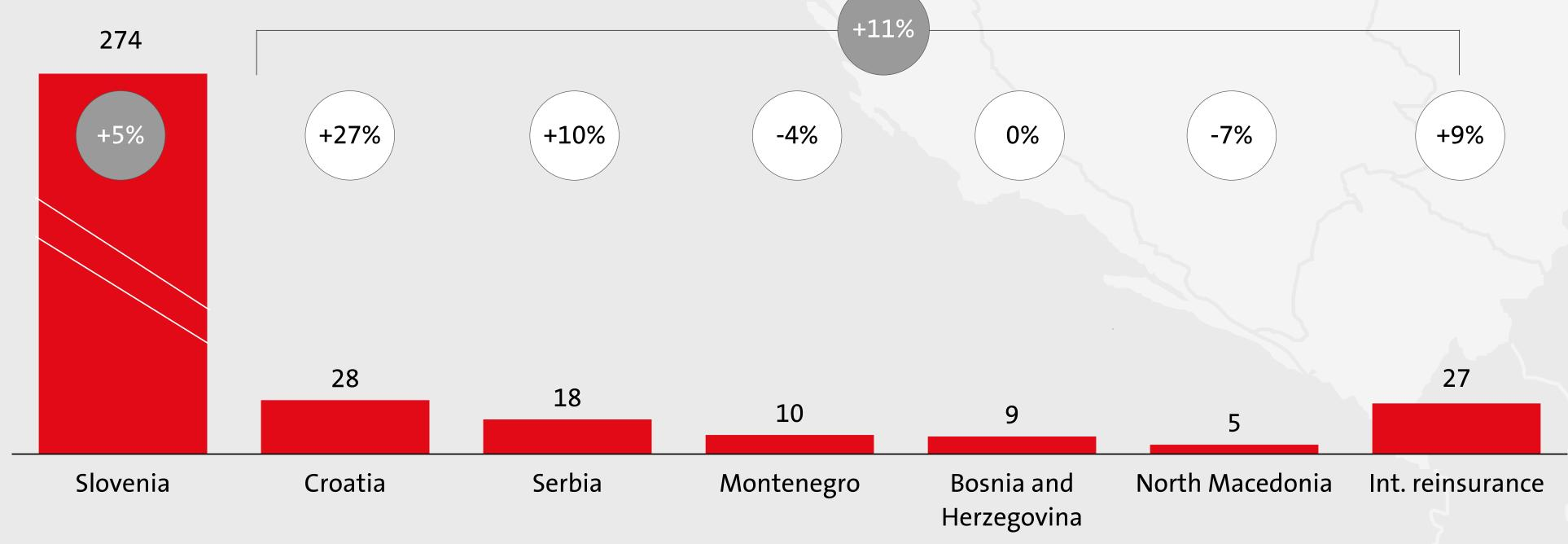
GWP growth by segments (y-o-y in %)

Insurance Segment	Growth	Comment
Non – life	+9%	Growth in all insurance classes except in accident and credit insurance.
Life & Pensions	+1%	Growth in supplemental voluntary pension insurance. Increased sales through bank channels in some markets outside Slovenia.
Health	+1%	Growth in additional health insurance in and outside Slovenia, supplemental health GWP remained at the last year's level.
GWP Total	+7%	



GWP by Markets

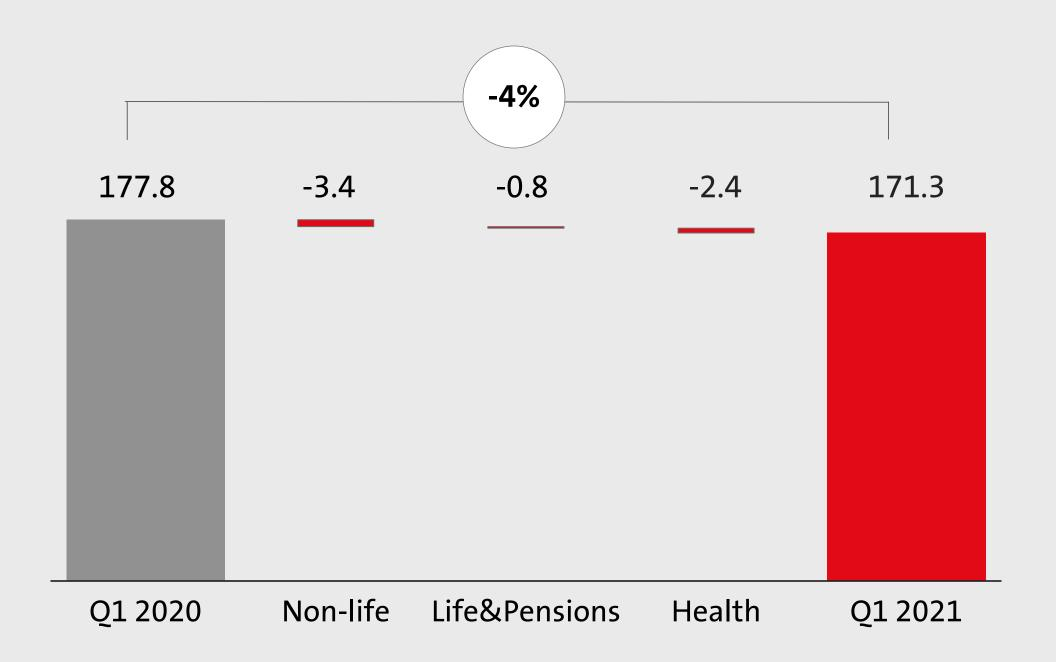






Claims Experience

Gross claims paid by segments (in €M)



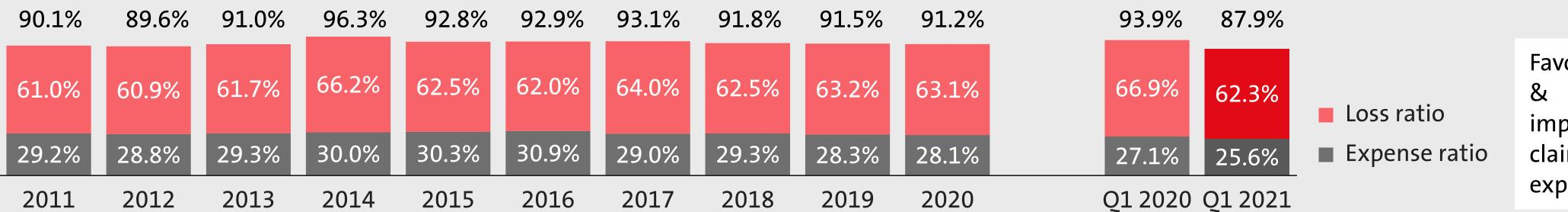
Q1 2021 Gross Claims Paid comparable to Q1 2020

Segment	Growth	% Total	Comment
Non - life	-4%	50%	lesson of doction in occupancy
Life & Pensions	-2%	29%	Impact of decline in economic activity and population mobility due to restrictive
_√√~ Health	-6%	21%	measures to curb COVID-19 epidemic and absence of major CAT events.
Total	-4%	100%	



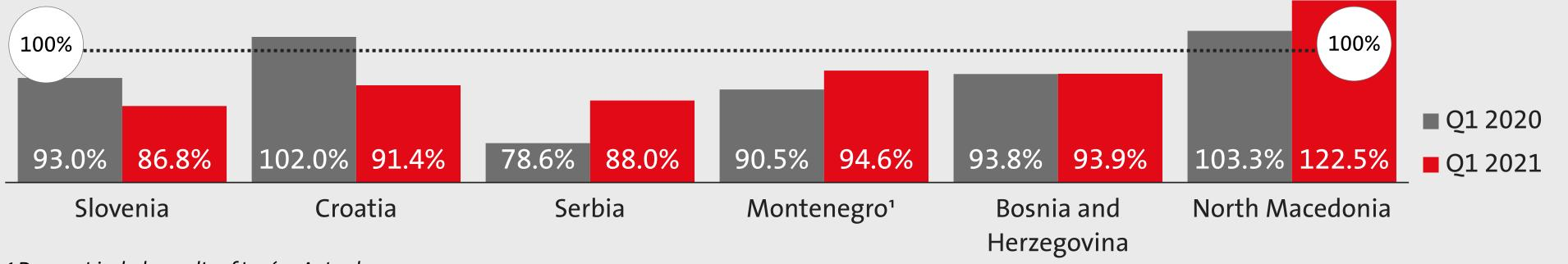
Continued Underwriting Discipline

Triglav Group Combined Ratio Non-life & Health (CoR NL & Health)



Favourable CoR NL & Health due to improved both claims ratio and expense ratio.

Triglav Group Combined Ratio NL & Health by markets



¹ Does not include results of Lovćen Auto, d.o.o.



Position by Markets

SLOVENIA

38.8%



(+1.3 pp y-o-y)

Market share

1st rank

CROATIA

6.6%



(+1.1 pp y-o-y)

Market share

7th rank (up from 8th y-o-y)

SERBIA*



6.5% (+0.1 pp y-o-y)

Market share 5th rank

MONTENEGRO

42.7%



(+0.4 pp y-o-y)

Market share

1st rank

BOSNIA & HERZEGOVINA*

8.6%



(+0.8 pp y-o-y)

Market share

4rd rank (up from 6th y-o-y)

NORTH MACEDONIA*

12.9%



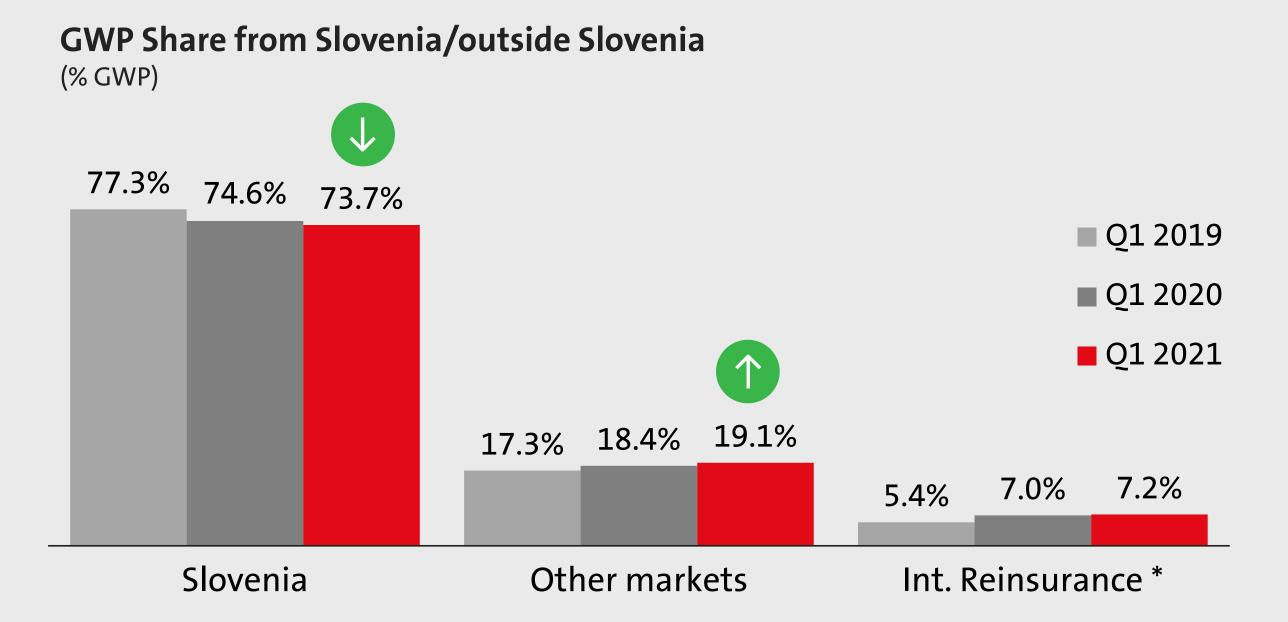
Market share

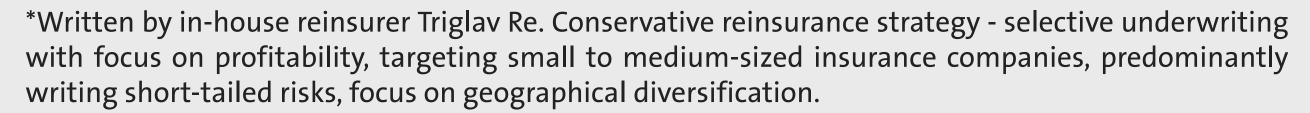
1st rank

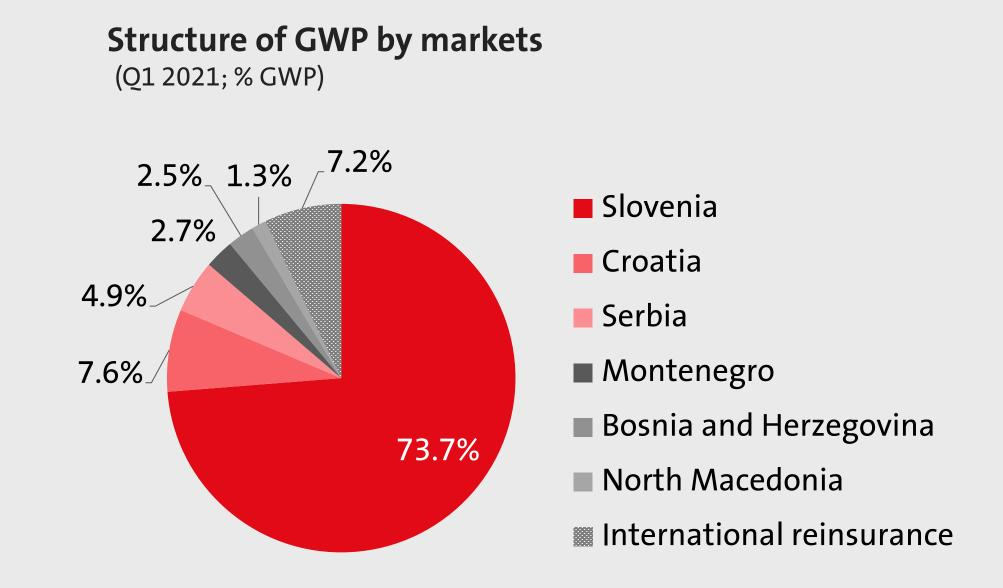


GWP Diversification By Markets

Consistently increasing share of GWP outside Slovenia. Providing cross-border insurance services in more than 15 EU member states and by expansion of long-term partnerships from Greece and Italy to Norway and the Netherlands.



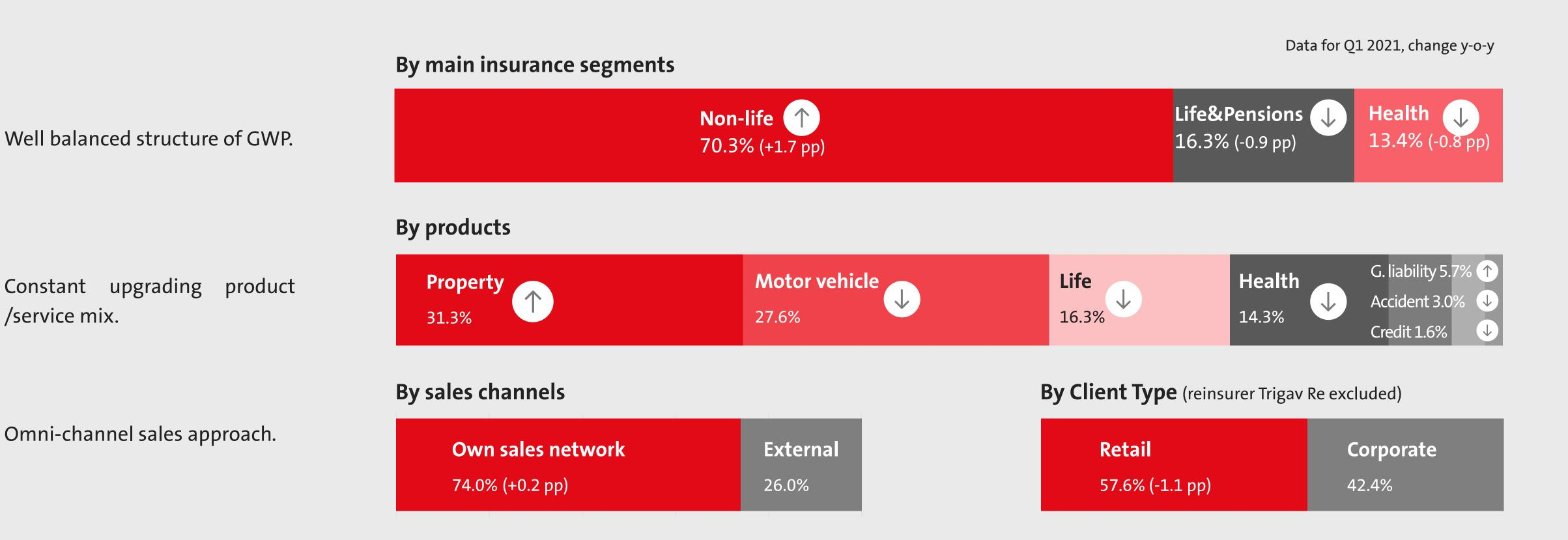




/service mix.



GWP Diversification By Products, Clients and Sales Channels

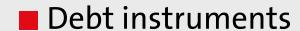




High-Quality Investment Portfolio

Asset Allocation (Unit-linked insurance contract investments excluded):

Total (Q1 2021): € 2,985M



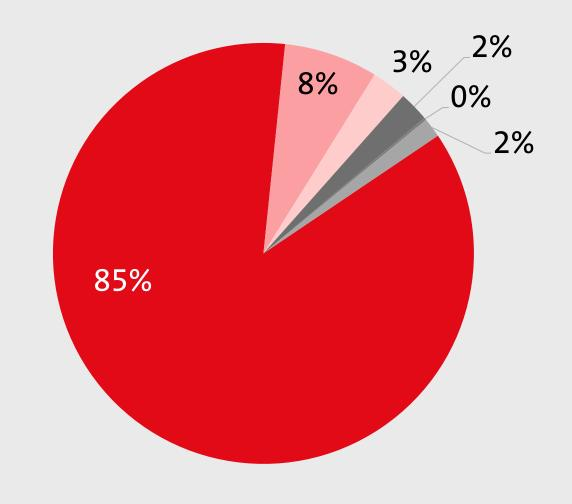
Equities

Investment property

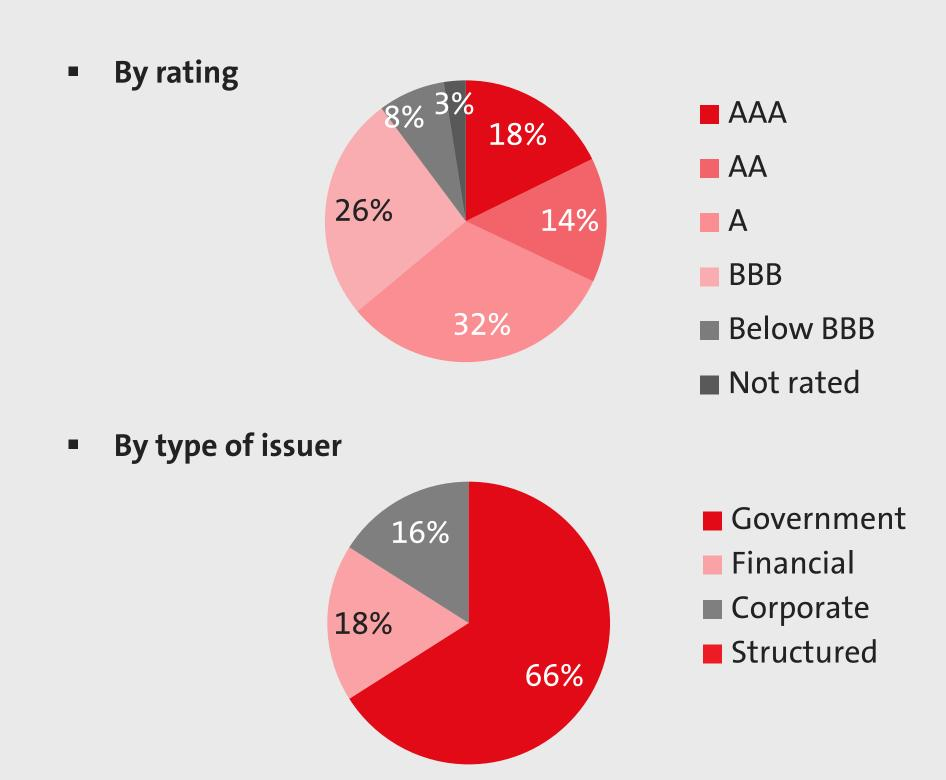
■ Deposits with banks

■ Loans given

Other



Bond portfolio (Total € 2,549M as at Q1 2021)





2021
Outlook





2022

Working Towards Our Vision

Our mission

BUILDING A SAFER FUTURE

Our vision

By adopting a client-centric approach, we dynamically develop new ways of doing business as the foundation of the Group's responsible long-term development, while at the same time operating profitably and safely.

Committed to sustainability







2018

2019

Rating A

2020

ROE > 10 %

Market leader



Average target CoR NL around 95



Increased volume of business



Increased % GWP outside SLO

Rating A/Stable

ROE 10.8 %

CoR NL 91.8 %

GWP +7 %

AUM (mutual funds) -10.9%

Market share in Adria region 20.0%

% GWP outside SLO 17.9%

Rating A/Stable

ROE 10.9 %

CoR NL 91.5 %

GWP +11 %

AUM (mutual funds) +68%

Market share in Adria region 19.9%

% GWP outside SLO 18.1%

Rating A/Stable

ROE 8.9 % ¹

CoR NL 91.2 %

GWP +4 %

AUM (mutual funds) +4%

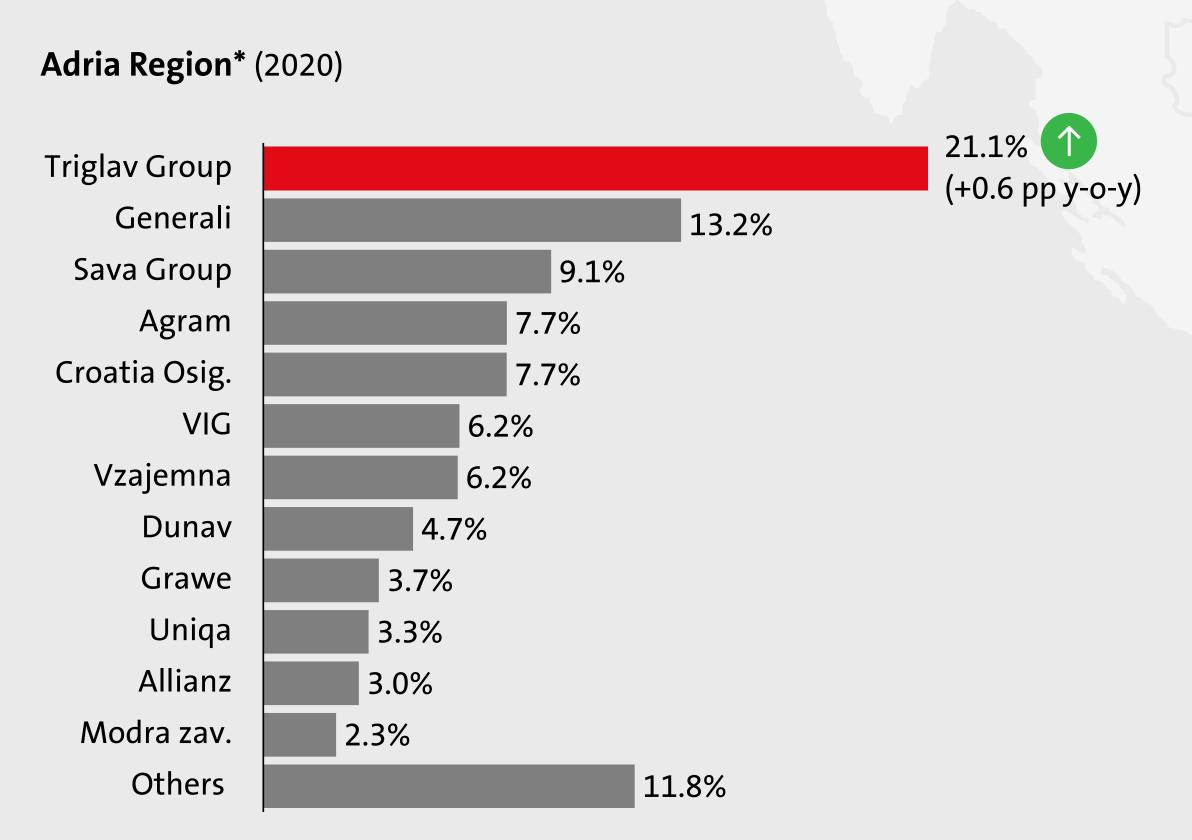
Market share in Adria region 20.4% (+0.5 pp)

% GWP outside SLO 18.2%

¹ Lower due to lower profit, higher retained earnings and increased fair value reserve.

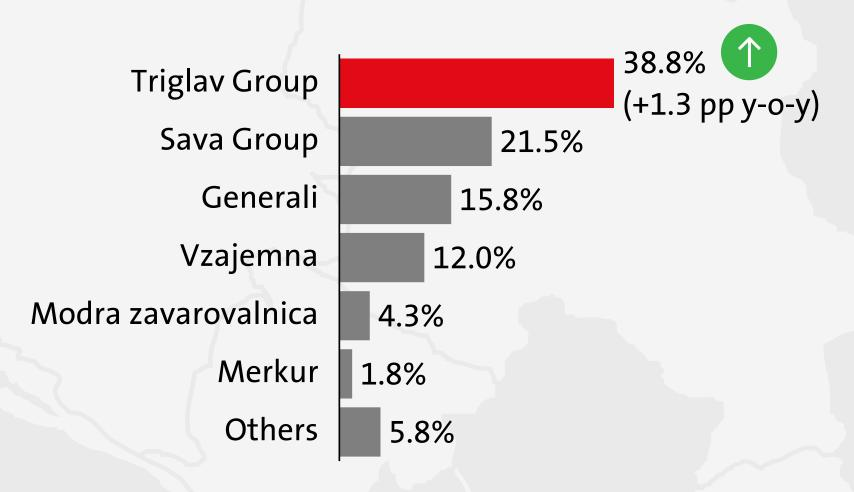


Leading Insurance /Financial Group in Adria Region



¹ Adria region: Slovenia, Croatia, Serbia, Bosnia and Herzegovina, Montenegro, North Macedonia

Slovenia (Q1 2021)



Triglav market share in Slovenia by segments (Q1 2021):

46.4% in Non-life (+2.1 pp y-o-y)

31.0% in Life (+0.4 pp y-o-y)

29.9% in Health (+0.2 pp y-o-y)

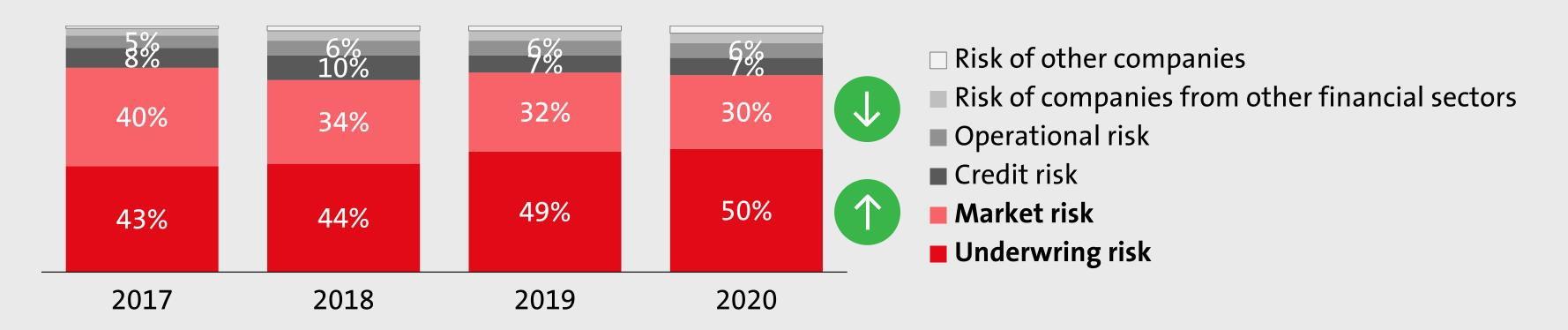


Disciplined Capital Management

Solvency Ratio of Triglav Group



Risk exposure in line with the defined risk appetite

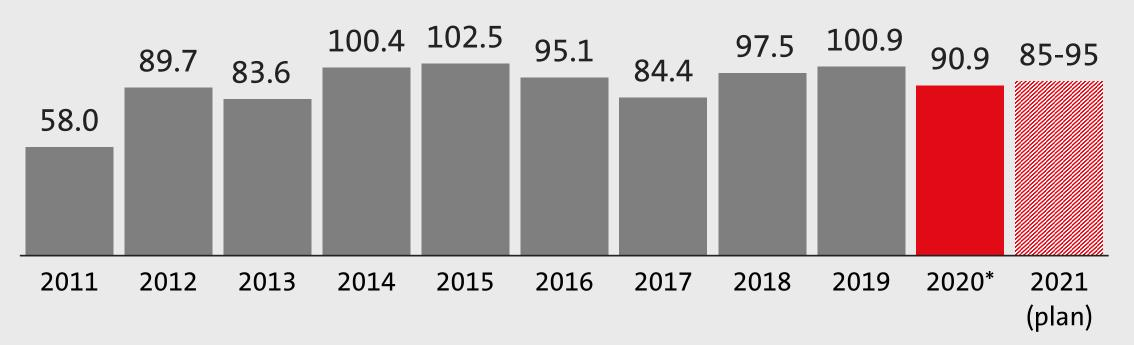


Triglav is consistently decreasing exposure to market risk and prudently increasing underwriting risks.

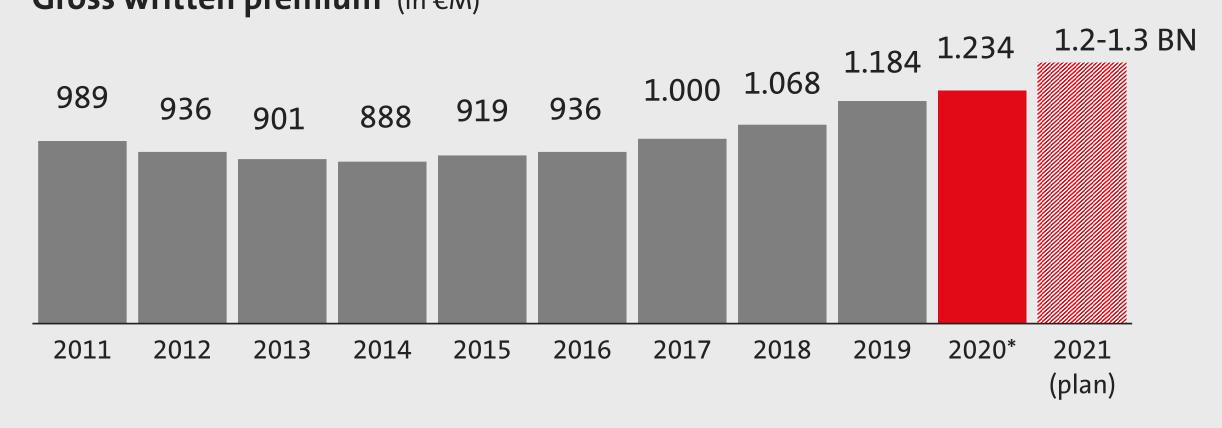


2021 Outlook

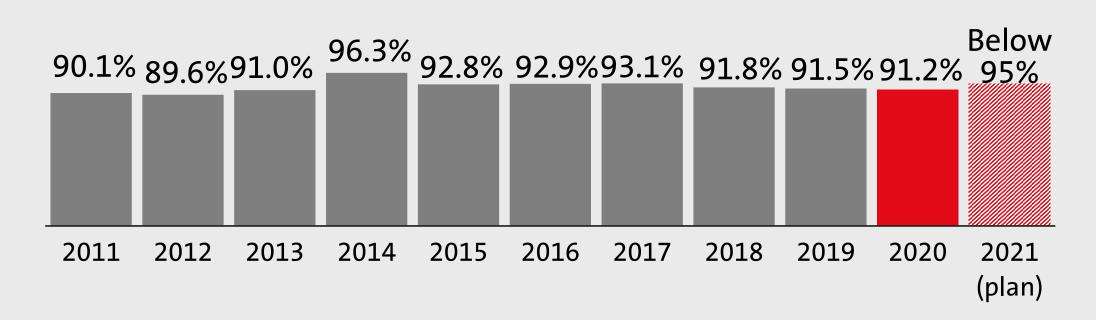
Profit before tax (in €M)



Gross written premium (in €M)



Combined ratio NL



In 2021 continuation of profitable performance with increased business volume and underwriting profitability.

As at Q1 2021 annual profit guidance is confirmed, taking into account business conditions anticipated until end of 2021.

Planned figures for 2021 are based on outlook, expectations about events and circumstances, and forecasts available to Company at time of drafting plan. Actual results, performance and events may significantly deviate from those taken into account in plan.





- Good start in 2021, annual profit guidance confirmed. Continuing high uncertainty in business environment taking into account.
- → EUR 1.7 gross DPS.
- In 2021 continuation of profitable performance with increased business volume and underwriting profitability.

